

Reimagine RCM

ExdionACE – Sample Client Revenue Integrity Report



Copyright @ Exdion Solutions, 2021

## **Executive Summary - Key metrics**

Month	Total Visits	Total Visits Audited	FFS Visits	Input report Medicare Fee Schedule	Input report RVU	Missed Revenue	Missed Revenue %
November	1088	969	119	\$193,134.40	3438.04	\$40,901.61	21%
December	1087	937	150	\$177,856.12	3138.97	\$43,718.10	25%
January	962	881	81	\$151,184.31	3197.49	\$48,801.01	32%
February	669	569	100	\$111,329.17	2209.71	\$30,107.26	27%
March	1061	804	257	\$158,948.04	3287.21	\$40,216.83	25%
April	1023	901	122	\$184,514.73	3922.96	\$36,951.55	20%
May	1054	849	205	\$166,256.32	3625.36	\$34,181.38	21%
June	835	811	219	\$154,101.95	3474.66	\$40,712.79	26%
TOTAL	7779	6721	1253	\$1,297,325.04	26294.4	\$315,590.53	24%



#### Monthly observations Providers:

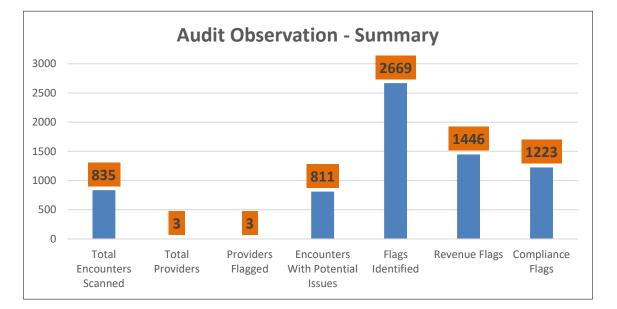
#### June E/M breakdown

CPT Code Before	Fee schedule Before	CPT Code EXDION ACE	Fee schedule EXDION ACE	Count of Visit	Difference	Total
99202	\$75.92	99203	\$116.43	1	\$40.51	\$40.51
99203	\$116.43	99204	\$174.73	127	\$58.30	\$7,404.10
99203	\$116.43	99214	\$136.00	3	\$19.57	\$58.71
99204	\$174.73	99215	\$189.76	1	\$15.03	\$15.03
99213	\$95.52	99203	\$116.43	9	\$20.91	\$188.19
99213	\$95.52	99204	\$174.73	12	\$79.21	\$950.52
99213	\$95.52	99214	\$136.00	35	\$40.48	\$1,416.80
99214	\$136.00	99204	\$174.73	44	\$38.73	\$1,704.12
99214	\$136.00	99215	\$189.76	1	\$53.76	\$53.76
Grand Total				233		\$11,831.74

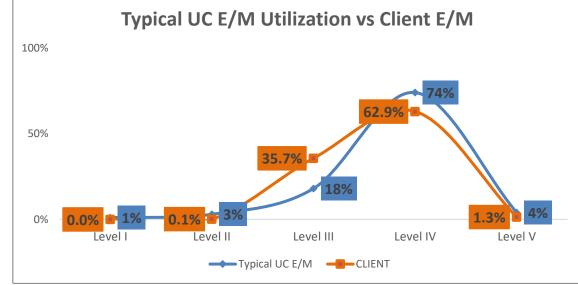


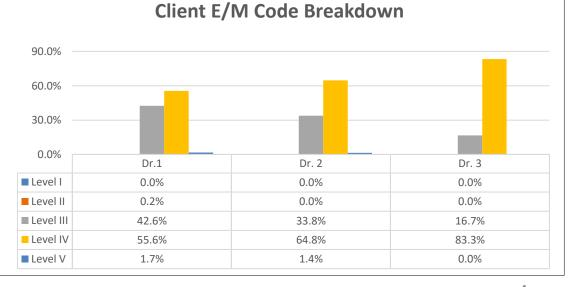
Copyright @ Exdion Solutions, 2021

#### June Audit Summary



Provider Name	Visit Count	Visit %	Flagged Fee Schedule	Flagged RVU
Dr. 1	409	48.46%	\$22,782.55	475.0
Dr. 2	280	38.27%	\$14,195.62	287.8
Dr. 3	122	13.27%	\$3,734.62	65.5
Grand Total	811	100.00%	\$40,712.79	828.3







Copyright @ Exdion Solutions, 2021

## June Audit Summary

Top Flags Providers – CLIENT	Flag Count	Fee schedule	RVU
E/M and Diagnosis related	476	\$15,542.81	438.2
	298	\$15,542.81	438.2
	107	\$0.00	0
	31	\$0.00	0.0
	19	\$0.00	0.0
	11	\$0.00	0.0
	10	\$0.00	0.0
Procedures/ treatments/ tests not provided	384	\$14,954.05	349.3
	43	\$2,833.22	58.9
	34	\$665.60	15.5
	30	\$609.40	0.5
	10	\$38.35	0.0
	63	\$949.41	26.5
	47	\$5,481.16	154.0
	42	\$1,020.29	28.4
	37	\$2,253.54	62.3
	35	\$0.00	0.0
	28	\$982.52	0.0
	8	\$120.56	3.4
	7	\$0.00	0.0
Grand Total	2669	\$ 40,712.79	828.31



# THANK YOU

# explored

Reimagine RCM

7700 Windrose Ave, Suite G 300, Plano, TX – 75024, USA Phone: +1 (469) 277 8184 Email: info@exdionrcm.com www.exdionrcm.com www.linkedin.com/company/exdionrcm